



Product overview

Everything from a single source! The Digital Robot Platform.

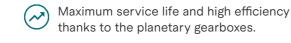
Economical. Flexible. Efficient.

Your advantages at a glance

The lowest lifetime costs on the market -What makes our products unique.

Highest efficiency in the entire industry

Minimal purchase and maintenance costs with a 6-year warranty on the drive train.



Maximum flexibility in production

Fast setup, programming \odot and operation without coding know-how.

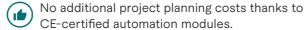


Maximum efficiency in project planning

Less effort thanks to preconfigured robot accessories and automation modules.

-85%

66



ПЗV

Automation helps us to increase quality while remaining flexible for different customer requirements. The system is exactly what we needed

77

Beat Glauser CTO, MBV AG

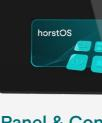
Our products & services



Digital Robots

Panel & Control

Our 6-axis robots for use in harsh industrial environments with ranges of 584 to 1485 mm and maximum payloads of 3 - 16 kg.



solution control panel and a large number of interfaces for configuring automation projects without an additional PLC.



Component Kits

Seamless integration of robot accessories thanks to mechanical adapters, plug-in connections, defined interfaces and software plug-ins.



Solution Kits

CE-certified automation modules specially tailored to your application with completed risk assessment.



Control system with high-re-



Software

Central control software with AI Copilot and seamless integration of peripheral devices for efficient project planning, programming and operation of automation solutions.



Services

Individual support at eye level, including feasibility analyses and comprehensive expert support at application level.

What does a Digital Robot offer?

Best performance with unique drive technology

HORST is driven by proven industrial planetary gearboxes combined with patented coupling gearboxes. The design is optimized by machine learning so that you always benefit from maximum performance.

At home in harsh industrial environments

Chips, lubricants and coolants are no problem thanks to the smart design and IP54 protection class. The robust design of the robot allows it to be used in harsh environments such as in the CNC sector.

Guaranteed durability with high precision

The installed gearboxes are maintenance-free and low-wear. They run for more than 50,000 operating hours without any problems. This ensures a high level of process reliability over the entire service life and saves you money in the long term.

Shortest set-up & programming times

No need for robot programming experts: you can use our central automation software to set up your entire project, including components. Programming can be done graphically and you can adapt the process control to your requirements.

HORST600

Axes	6
Maximum range	584 mm
Load capacity	3 kg
Repeatability	± 0,05 mm
Protection class	IP54
Weight	30 kg



With a Digital Robot you get:

- 1. Industrial robots HORST600, HORST1000 G2, or HORST1500
- 2. Compact control system "Control"
- **3.** Ergonomic operating device "Panel"
- Central control software horstOS with Al Copilot - for setup, programming, process management





HORST1000 G2

HORST1500

6	6
1141 mm	1485 mm
16 kg	15 kg
± 0,05 mm	± 0,05 mm
IP54	IP54
105 kg	110 kg

Digital Robot - Panel and Control

Powerful control unit with ergonomic operating panel

With the basic equipment of a digital robot, you receive a control unit with extensive industrial interfaces and a lightweight operator panel with a highresolution touch display. The powerful control unit enables a variety of applications to be implemented entirely without higher-level control. Programming is done on the large-format operator panel, either through the touch display or by connecting a mouse and keyboard.

Your benefits



PLC-free automation

Easy integration of peripheral devices and implementation of complete automation solutions without higher-level control thanks to extensive interfaces.

\oslash

User-friendly operation

Large-format 13.3 inch display with short touch response times. You can display the entire automation process clearly and flexibly in 3D.

\oslash

Seamless integration & maximum flexibility

horstOS

0

Control can be easily integrated into your higher-level control systems (PLC) via Profinet and Modbus. Additionally, extensive external control via XML-RPC is also possible.

\oslash

Easy commissioning

You can easily handle and position the compact control unit, Control. To commission it, you simply need to connect Control to the 230 V power supply.



Dimensions	330 mm x 255 mm x 95
Protection class	IP54
Control elements	Safety-relevant emerge
Operation	Possible with both hand handles
Display	13.3" Touchscreen (256
USB-Ports	2x USB 3.0 port for me
Cabling	5 m length

Control - Technical specifications

Dimensions	313 mm x 174 mm x 44
Weight	10 kg
Protection class	IP20
Compatibility	Standard for all robot
Power supply	230 V AC, 50-60 Hz, tv
Number of I/O	20 inputs 18 outputs 2 inputs 2 outputs (24
Number of safety I/O	6 inputs 8 outputs ac
Communication	TCP/IP 100-Mbit/s Etl available)
Fieldbuses	Profinet, Modbus (opt
USB-Ports	2x USB 3.0 Port
Cabling	Cable between robot

ency stop, 3-point approval button

nds thanks to two enabling switches and adjustable

60 x 1600 - 2,5 K)

nouse and keyboard use







models

typical: 250-500 W (depending on robot size)

(24 V / 7 A)

24 V / 2.5 A) at robot flange

ccording to DIN EN ISO 10218-1; PL d (configurable)

thernet, XML-RPC primary interface (optionally

tionally available)

and control with a length of 3 m

Digital Robot - Software Central control software horstOS

Transform your automation into a flexible and user-friendly solution with the central control software of the Digital Robot, your key to easy automation. The central control software enables components to be set up easily, individual processes to be programmed intuitively and the entire system to be controlled flexibly.

Your benefits with horstOS

	_	_	
	$\mathbf{}$	-	
4			1

Fastest integration through efficient project setup

Thanks to the quick setup of components using Project Setup, you save time during setup. Additionally, you maintain an overview of all overarching project settings.



Easiest programming with digital twin on the operator panel

Depending on your expertise, the program is created graphically or textually and enables realistic simulations and feasibility analyses in the 3D world.



Most efficient process control through reduced operator view

Minimize errors and navigate easily during operation using the customizable user interface with essential functions.

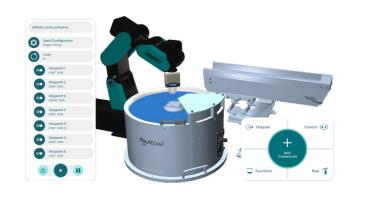


Best support through extensive knowledge base and the AI Copilot

You receive assistance thanks to the integrated AI Copilot, avoiding support calls through context-sensitive real-time responses. Error detection and correction suggestions help you to rectify errors quickly.

Project Setup

Simply add components and manage them through predefined standards and autocomplete functionality. Any web services and software tools as well as component and machine interfaces can be seamlessly implemented in horstOS.



Process Control

The user interface is customized according to your process, enabling quick intervention on important parameters. An optimized user interface minimizes errors, simplifies operation, and thereby reduces the training effort for operating your application.



Robot-Systen			
1	Initialize		
Robot HORST 600	Free Drive		
Component-I	Management		
Component-l		R •	
		Gripper	Robot Platform

<\> Program Generation

Running simulations in a 3D world on the Panel enables you to implement entire applications quickly and easily. Experts use textual programming for the rapid creation of complex programs. By using graphical elements, you can design programs to be user-friendly, customizable, and understandable.





Benefit from the best context-sensitive real-time support. Program more efficiently through AI optimization of programs and AI-assisted creation of program modules and functions.

Component Kits Ready-to-use accessories

Benefit from our pre-planned and pre-configured accessory solutions, the Component Kits, and achieve maximum efficiency when implementing individual automation solutions. Thanks to mechanical adapters, plug-in components and predefined interfaces and programs, you can rely on a modular system that merges seamlessly with our central control software.

Your benefits with Component Kits

\oslash

Guaranteed functionality

The selection of Component Kits is optimally coordinated so that you can implement a wide range of applications with the components and digital robots.

\oslash

Simplest installation

You can install Component Kits on the robot in just a few minutes. All accessories required for mounting and cabling with the Digital Robots are already included in the kit.

\oslash

Most efficient integration

Thanks to sample programs and comprehensive documentation, you can also quickly set up Component Kits on the software side and integrate them into the program sequence.

\oslash

Uncomplicated processing

With the Component Kits you simplify the purchasing process for your automation project, as you get everything from a single source and do not have to work with several suppliers at the same time.

Robot base

Ħ	Mobile robot base	MRB S, MRE
	Mobile robot base with safety fence	MRB S, MRE
	Modular robot base horstCUBE	Expandable and height-a
	Robot base	Robot base

End of Arm

Parallel gripper (electric)	Electric 2-fi adapter, scr
Vacuum gripper (electric)	Electric vac screws, cor
Double gripper with blow-off unit (pneumatic)	2x electric 2 blow-off un
Gripper for small components (electric)	Versatile 2-1 diversity wit





Ready

to use

B M and MRB L (optionally with security scanner)

B M and MRB L with safety fence & operating console

e robot base with safety technology, operating console -adjustable base plate

e perfectly matched for machine loading

finger gripper incl. standard set of gripper jaws, connection cable and assembly instructions

acuum generation incl. 2 suction gripper adapter, onnection cable and installation instructions

c 2-finger gripper with standard set of gripper jaws, unit, adapter, screws and assembly instructions

2-finger small parts gripper for maximum workpiece with maximum process reliability



Solution Kits Automation modules with CE certification

Are you looking for maximum efficiency in planning and the shortest possible installation and changeover times? Our preconfigured Solution Kits offer you the solution for your use case. The CE-certified automation modules are specifically tailored to specific production scenarios. You receive everything you need for rapid integration into your workflows and processes and are also extremely flexible.

Your benefits with Solution Kits

 \oslash

Safe operation according to ISO 10218-2

You receive your automation module including a completed risk assessment and CE certification.

\bigcirc

High reliability & cost transparency

We carry out free feasibility analyses on your company's real system.

\bigtriangledown

Return on investment within 6 months

Effectively save costs by amortizing your Solution Kit in less than 6 months.

\oslash

Lowest project costs and time

Access predefined programs, interfaces and plug-in control solutions.

\bigcirc

High flexibility

Take advantage of our modular robot base and flexible functional assemblies.

$\langle \rangle$

Simple control without additional PLC

Control the entire solution via a central control software for robots and components.

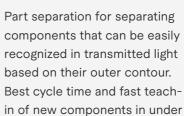
Our Solution Kits



Ready to use

Pick and Place

The best basic equipment for a safe, flexible, quick and easy introduction to robot-supported automation solutions. Perfectly suited for use in training and educational institutions.



15 minutes.





Part Separation III

The Solution Kit for 3D pick & place tasks makes it possible to precisely locate undefined, tilted and layered parts, grip them accurately with the vacuum gripper and process them flexibly.



The mobile automation module for machine loading with maxi-

mum flexibility. The Solution Kit can be flexibly positioned on machine tools using a locking device.





Part Separation I



Part Separation II

Separating complex, dimensionally unstable components is no problem with this setup. Thanks to the AI software and flexible gripper, different parts can be easily recognized and gripped from a bulk material.



Machine Tending II

The modular Solution Kit can be configured as required and enables maximum autonomy times thanks to flexible parts provision. Short machine intervention times can be achieved thanks to the double gripper.

Services

Individual support on equal footing

Our range of services enables you to efficiently plan your automation projects at the best life cycle costs in the industry. Thanks to our comprehensive range of training courses, you can quickly get to grips with robotics and new subject areas.



Our Services





Robot Services

In addition to software updates and warranty extensions for the entire robot system, our care packages also include a wear parts warranty and technical advice from our robot experts.

In addition to our Academy, we offer basic online training and a wide range of additional training courses in the areas of textual programming, interfaces and

Your benefits with our services

\bigcirc

Best life cycle costs

in the entire robotics industry with our Care package. For maximum availability, we recommend our Care Plus package.

\oslash

Most efficient project planning

thanks to feasibility analyses with individual support in the implementation of your automation solutions.

\oslash

Easy access

into robotics and new subject areas with our wide range of training courses. This includes webinars, on-site training and our Academy.

\oslash

Highly qualified support

with the integration of your solution, thanks to the extensive know-how of our partner network in automation processes.





Training Services

security technology.



Kit Services

Based on our Solution Kits and Component Kits, we support you with feasibility analyses, assembly, cabling, setup and configuration of your automation module.



- ✓ Feasibility analyses reduce your project implementation risk and ensure your success
- ✓ Customized solutions: Project planning support enables customized automation solutions for you



The Digital Robot Platform of fruitcore robotics offers you all modules for optimal automation, from project planning to ongoing operation. It includes not only industrial robots, but also a central control software, pre-configured automation modules and supporting services.

You benefit from:

- Highest economic efficiency due to minimal acquisition and maintenance costs with a long service life - usual ROI in less than 6 months
- Highest flexibility through quickest and easiest set-up as well as programming without coding expertise - reprogramming and new programming of the process in less than 60 minutes
- Highest efficiency through the simplest and fastest project planning with patented preconfigured automation modules - only 15 % of the usual effort compared to standard market integration

The Digital Robot Platform of fruitcore robotics makes it easy for you to implement camera-based quality inspection, machine loading and unloading, dosing and gluing, flexible parts separation and pick and place processes.

Version: 241108

The information in this flyer is non-binding and for information purposes only. It does not constitute a binding offer. Products and services are subject to change without notice. No liability is assumed for the accuracy and completeness of the flyer information. Our current General Terms and Conditions can be downloaded from our website.

fruitcore robotics GmbH Macairestraße 3 78467 Konstanz/Germany fruitcore-robotics.com +49 (0)7531 97624 36 horst@fruitcore.de Follow us on

